9 **COMPUTING WORKSTATIONS AND POINT-OF-CARE PRODUCTS**



Medication Carts Mobile Computing Wall Arms

Ť

Elevating performance,

every day.

Through inventive product design and commitment to customer support, Capsa Healthcare has been a market leader for over 50 years.



Our job is to help you do yours. **Capsa Healthcare** is built upon a 50-year foundation of experience and innovation designed to improve the organization, efficiency, and accuracy of healthcare providers. We strive to elevate your performance by offering innovative solutions that positively impact clinical effectiveness in healthcare environments. We understand the delivery of healthcare cannot wait, which is why we continually invest in product development, technology innovation, service, and support to make sure we are the logical choice for products that elevate the performance of healthcare delivery at the point-of-care.

Capsa Healthcare provides an extensive portfolio of mobile computer carts, point-of-care wall mount products, and service programs designed to optimize your health IT program. With extended cart runtime and simple serviceability, Capsa's mobility solutions improve user experience and support better clinical workflow.



Inquire about special Tailored Cart Fleet Replacement Programs.



Computing Workstations

The Trio Computing Workstation is a design blend of the most-intelligent and most-reliable computing carts ever offered. Trio offers a refined, ergonomic design style coupled with innovative advances in usability, convenience, and power system runtime.

- Slim profile, improved mobility and enhanced features
- Flexible hybrid power system for extended mobile runtime
- Configurable with an array of drawer and bin options
- New updated N-Sight™ Fleet Management software with enhanced user management tools

CAPSA Trio™

Features & Models



N-Sight[™] Fleet Management

Enhanced N-Sight software to monitor and optimize fleet utilization



Thoughtful Tools



Control center provides simple touch screen navigation to informative tools



Personally adjustable for optimal user comfort including memory presets

General Specifications:

- Footprint: 16.53" x 17.64" (41.9 x 44.8 cm)
- **Starting Weight** (without battery): 95.8 lb (43.45 kg)
- Battery weights: 5.6 14.4 lbs (2.54 6.53 kg)
- Work Surface Height Range: 33.5" 49.5" (85 125.7 cm)
- Keyboard Height Range: 24.25" 43.25" (61.6 109.8 cm)
- Monitor (center) Height Range: 45" 66.5" (114.3 168.9 cm)
- **Primary Work Surface Size:** 17" W x 10.5" D (43.1 x 26.6 cm)

Flexible GoLiFe[™] Power System & Battery

Power System	Capacity (Wh)	Runtime (hrs) at 30w avg use	Ah (256wh) Swappable Battery Runtime	Total Runtime (hrs) In-Base/ Swappable Combined
20 Amp Hour – Lightweight	256	7.8	7.8	15.6
40 Amp Hour - Medium	512	15.5	7.8	23.3
51.2 Amp Hour – High Capacity	655	19.8	7.8	27.6

Lithium Iron Phosphate for all battery options



Simple Mobility Slim profile, lightweight platform with enhanced steering assist for easy mobility and control



Storage Flexibility

Supports a variety of storage options including New MaxBin™ storage module



Intuitive Power NEW GoLife scalable

power system fits any runtime need



Workstations

- **Expanded Work Surface:** 10.875" W x 9.175" D (27.6 x 23.3 cm)
- CPU Cavity: 17.0" W x 13.25" D x 3.0" H (43.8 x 33.65 x 7.62 cm)



Trio Document Model

Trio With Standard Bin

Trio With MaxBin™

Optional Accessories:

- Access pack
- Wire basket
- Scanner mount options
- Printer shelves
- Waste bin

See page 30 for more accessories

/	0	pt	tio	ns
·				

Computing Carts

The M38e from Capsa Healthcare is an evolution of the most proven point-of-care computing cart in healthcare. With updated features that provide superior ergonomics, enhanced ease-of-use, and expanded storage flexibility, the M38e maximizes clinical efficiency and elevates the performance of your health IT program.

- Smaller profile glides through tight care settings
- Large work area with additional 100 square inch expandable surface feature
- Increase battery runtime for consistent uptime performance
- Large CPU storage area for expanded tech organization



Ergonomic Adjustability Simple adjustments for individual preference and ergonomic

comfort

Secure Intuitive locking and security system



Flexibility to configure workstation with storage drawers or bins

Storage



Features & Models



Adaptable Configure to meet specific department or workflow needs



Flexible Work Surface Expands for additional



Powerful Battery Efficient Li-ion power in cart base or extended

swappable pack system provides runtimes

General Specifications:

- **Base Size:** 17"x17" (43.18 x 43.18 cm)
- Weight: Configurations starting at 87.5 lbs
- Cart Height: 49.3" to 65" (125.22 to 165.1 cm)
- Work Surface: 17.25" W x 10.25" D (43.81 x 26.03 cm)
- **Casters:** 4" or 5" standard or directional casters
- Adjustable height, tilt/swivel monitor mount and keyboard tray options
- Enhanced lighting features to assist with navigating and working in darkened areas

Power System	Non-Powered	AC Powered Lithium
Target Run-Time (typical configuration):	Laptop battery only	9-12 Hours/Charge
Charge Time from Empty:	Laptop charge time only	2.5 Hours
Battery Life Cycles:	N/A	2500+
Recommended Technology:	Laptop (up to 15" screen)	Laptop (folded), thin client, or All-In-One PC



Document Model

XP Model

RX Model

Optional Accessories:

- Access pack
- Wire basket
- Scanner mount options
- Printer shelves
 - Waste bin

See page 30 for more accessories

Mobile Nurse Stations

CareLink Nurse Workstations elevate mobile computing to the next level, with improved communications, N-Stride™ steer assist, and N-Sight™ proactive cart fleet management. CareLink provides ergonomic features and workflow solutions that will simplify the rigorous day-to-day tasks associated with providing patient care.



Intelligent Platform

N-Sight™ remote fleet management with no software to install or maintain



Easier to Move N-Stride™

steer assist and 5" casters promote easy maneuverability and control

Saves Time CareLink's 7" glass touchscreen enables improved communications and simplified use



- Keyboard, work surface, and ground lights for working in darkened rooms
- Integration with Single Sign-On available
- Fully configurable storage and organization
- Smooth non-porous surfaces for easy cleaning and durability



CareLink[™]

Features & Models



Storage and Organization

Multiple bin options and configurations address specific requirements



Expansive Work Area

Slide-out surface for additional workspace



Battery Runtime Icon

Easy-to-read battery status icon indicates the amount of runtime remaining

General Specifications:

- Base Size: 17" x 19" (43.18 x 48.26 cm)
- Starting Weight: 106 lb
- Height Range: 49.3" to 65" (125.22 to 165.1 cm)
- Work Surface: 20.75" W x 10" D (52.70 x 25.4 cm
- Casters: 5", 2 locking
- Lift Type: Manual or Electronic
- Display Max Weight/Size: 15 lb, 24" monitor mc

Power System	Non-Powered
Target Run-Time (typical configuration):	Laptop Battery Only
Charge Time from Empty:	Laptop charge time only
Battery Life Cycles:	N/A
Recommended Technology:	Laptop (up to 17" screen)



CareLink XP Shown with Laptop CareLink RX Shown with Monitor CareLink Double RX High Capacity Cart*

* CareLink High Capacity Double RX Medication Cart offers a flexible bin system that maximizes nurse efficiency, mobility and patient safety. Ask you Capsa representative about bin cassette transfer carts.

	Optional Accessories:
n) cm)	 Access pack Wire basket Scanner mount options Large printer shelf Trash bin
max	See page 30 for more accessories
ł	AC Powered Lithium
nly	9-12 Hours/Charge
ne only	2.5 Hours
	2500+

Laptop (folded), thin client, or All-In-One PC

Fleet Management

N-Sight[™]

N-Sight facilitates asset utilization through optimizing fleet deployment and maximizing the uptime and availability of carts.



▼ N-Sight[™] helps you monitor your fleet.

CAPSA N-Sight™ Optimize Your Fleet

N-Sight helps facilities improve asset utilization, maximize fleet performance and value, and help prevent issues before they impact clinical workflow. The cloud-based N-Sight software features analytics to support optimized fleet utilization and simplified user management tools.

Robust Cloud Solution

N-Sight is a cloud based platform with no client software to install on facility desktop workstations or cart-based computers.

Maximize Uptime and Availability

Maintain cart availability while proactively monitoring cart fleet power levels and performance. Analytics provide visibility into power usage and allow adjustments to technology settings to maximize cart runtime.

Right-Size Fleet

Evaluate cart usage patterns and peak needs to determine if the number of carts deployed meet current clinical demands. Identify opportunities to redeploy carts to locations with greater needs, optimizing asset utilization.

Remote Fleet Management

N-Sight enables remote management of cart user groups, PIN codes, and user permissions. Save time finding lost carts with cart locator*, based on the last wireless access point.

Configuration Settings

Centralized management of cart configurations for displays & alerts, PINs, notifications and service requests.

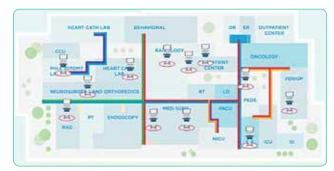
Integration with Hospital Systems

To facilitate communication between clinicians, IT, and other hospital departments, N-Sight offers integration with hospital systems that can accept email/SMTP input.

*Cart Locator available with Trio



Optimize Your Fleet



Cart Locator*



Proactive Monitoring

CAPSA | SlimCart™

Mobile Documentation Cart

The non-powered, ultra-lightweight SlimCart[™] glides easily through tight care settings, providing a flexible, cost-effective solution for mobile documentation. The compact profile and 4" casters allow for simple mobility through doorways, in patient rooms or in hallways. The SlimCart™ provides a generous work surface with a bi-directional slide-out mouse surface and is configurable with your choice of technology.

- Configurable with your choice of laptop, tablet, or lightweight monitor
- Ultra lightweight, starting at just 27 pounds
- 15.35" w x 16.73" d compact profile for maneuvering in tight spaces
- Flexibility to configure with one or two storage drawers

CAPSA

CAPSA | SlimCart™

Flexible Configurations

Every facility's mobile documentation needs are different. That's why the SlimCart™ is designed to be flexible and easily configured to suit your technology and clinical workflow requirements.



The SlimCart[™] mobile documentation cart is designed to accept a wide variety of accessories.





Removable Bins

Laptop Security Bar





Scanner Shelf Check with your Capsa Healthcare regional sales manager about these and other accessories specific to your desired solution

General Specifications

Starting Weight: 27 lbs (12.25 kg) **Drawer-Inner Dims:** 9.6" W x 8"-10.8" D x 2.7" H (24.38 x 20.32-27.43 x 6.85 cm) **Height Range:** 33.25" to 49.5" (84.45 to 125.73 cm) **Casters:** 4" (front locking) Adjustment Range: 16.25" (41.275 cm) Lift Type: Manual **Footprint:** 15.35" – 16.02" W x 16.73" D (39 – 40.69 x 42.49 cm) Display Max Weight: 8 lbs Work Surface Area: 14.52" W x 12.35" D (36.88 x 31.37 cm) Work Surface-Outer Dims: 17.28" W x 20.39" D (43.89 x 51.79 cm)

Contact your Capsa Sales Representative for more detailed information about SlimCart™



Storage Drawers Optional single

or dual locking removable drawers for efficient and secure storage



Configurable Configurable with your choice of laptop, tablet or lightweight monitor



SlimCart™ Shown with laptop

Power/CPU Holder



Scanner Holder



PDI Mount Scanner Mount Plate



Wire Basket



CaviWipe Mount

13



Laptop Cart

Designed to accommodate your choice of laptop computer, the LX5 Laptop Cart offers a lightweight and non-powered design that lets you configure the cart to meet your requirements. The LX5 promotes simplicity and value to help lower your total cost of mobilizing health IT software.

- Accommodates widescreen laptops up to 17"
- Ergonomic adjustability is simple with LiftAssist™ height adjustment
- Laptop anti-theft security bridle
- Small footprint, slim profile, and super-lightweight

CAPSA

• Flexibility to configure with storage drawers including 3" or 6" depth

Computing Cart

With its light-weight construction, compact ergonomic design and large work surface, the non-powered M40 Computing Cart is ideal for mobile electronic documentation needs.



Work Surface

Large work surface with access to power button for easy laptop reboot



Integrated light

Keyboard light with auto shut-off feature for use in low light areas



T-track provides a universal

mounting point for accessories



Monitor Mount Available with

monitor mount and CPU storage



Wide Screen Capable of accommodating widescreen laptops featuring 17" monitor



Lockable Drawers Optional 3" or 6" key lock storage drawers provides secure storage of medications and supplies



Removable Drawer Tray

Store small items with drawer trays that can be sub-divided to meet specific storage needs



Scanner Mount The optional scanner holder provides easy access to cordless or tethered scanners for barcode scanning



- Integrated keyboard light with auto shut-off feature for nighttime use
- Document cover protects reference documents and notes placed on the work surface
- Oversized 20" wide x 11" deep work surface
- Work Surface has a 16" range of adjustable height
- 19" x 21" compact base for easy maneuvering in patient areas and tight spaces
- Accommodates up to 17" notebook and tablet PCs
- Contoured handles minimize strain when pushing cart
- Handles located in front and back



CAPSA | Fluid[™] Wall Arms

Wall Mounted Workstation

The Fluid Wall Arms are designed to provide maximum stability, flexibility, and functionality for clinical documentation and patient interaction in any healthcare environment.

The **Fluid ULT** Wall Arm supports a total weight capacity up to 20 pounds, while the **NEW Fluid UHD** supports a higher weight capacity up to 35 pounds.

With an unmatched room reach of up to 62", enhanced fluid, single-handed positioning, and expanded vertical adjustment, the Fluid Arms provide a flexible and comfortable work station that supports either seated or standing interactions.

- Independent monitor and keyboard rotation of 180°
- 22" in vertical arm adjustment with increased lower range supports seated or standing patient interactions
- For maximum extension, configure with an optional extension arm to provide 62" of reach into care environment
- Slim profile under 9.5" when stored to maximize space and function in care environments
- Constructed to allow for mounting onto previously installed industry compatible tracks or supplied 34" track
- Fluid ULT supports 20 pound weight capacity

(CD)

CAPSA

• New Fluid UHD supports a higher weight capacity of 35 pounds

CAPSA | Fluid[™] Wall Arms

Accessories & Specifications

Optional Accessories:



- Mouse surface size: 8.5" x 9.65" Left/Right (21.59 x 24.51 cm)
- Keyboard tray size: 8.75" x 18.5" (22.22 x 46.99 cm)
- Storage profile: <9.5" (86.36 or 121.92 cm)
- 34" or 48" track options (86.36 or 121.92 cm)



0

CAPSA



surface with left/ right mouse surface and enclosed keyboard storage

Maximum Extension

Optional extension arm provides up to 62" of reach that allows closer patient engagement

Easy to Adjust 22" in vertical arm

adjustment with 180° independent monitor and keyboard rotation

Fluid[™] ULT Arm



16



Fluid[™] UHD Arm with Extender Arm

Optional Accessories:

- 20" extension arm
- Tech box options
- VESA mouse house
- LCD access pack options (including scanner mounts)



Fluid™ is a trademark of Knape & Vogt

CAPSA AX Series Arm

Monitor Arms

The AX Series Monitor Arm lets you select the combination of components to build your ideal health IT workstation. When price and value matter most, the AX Series provides improved ease-of-use and ensures an efficient EHR process at the point-of-care.



- Designed to provide effortless use through a flexible range of motion that supports patient interaction at the bedside
- Independent vertical keyboard adjustment allows variable relationship space between hand position and monitor
- Fully configurable with articulating and optional fixed arm components
- Lightweight aluminum with hardened finish withstands the rigors of your healthcare environment and maintains its attractive appearance over time
- Trim-line profile under 8" when stowed for care settings that demand compact and functional hardware mounting



Efficient physical space requirements keep EHR close at hand without inhibiting clinical workflow or cluttering patient care area.



General Specifications:

- Standard VESA 75mm, 100mm
- 90° range of articulating arm motion provides 12" of vertical monitor adjustment
- 180° range of lateral motion
- Monitor or keyboard tray tilt in 90° positive or 20° negative direction
- Slim profile under 8" when stowed

Optional Accessories:

- 18" Extender Arm (not available with 16" wall track)
- 20" x 11.5" work surface
- Rotation limiter

Cart Monitor Arms

- Available in rear mount to fit a variety of carts
- Provides a flexible mobility system with ergonomic adjustability
- Selection of laptop trays available including secure and lockable options





AX Series Arm With Monitor Extender

AX Series Arm With Keyboard Extender



Tandem Arm[®] & Slim Line

Wall Mounted Workstations

The Tandem Arm and Slim Line redefine wallmounted workstations. With dual arms that move in tandem, the Tandem Arm provides superior stability and range of motion; while the work surface facilitates med preparation and supply accessibility. The Slim Line provides a compact solution for discreet computer access and is easily adjusted for sitting or standing use.



Lighted Worksurface

Task light with auto shut-off illuminates the work surface for nighttime use



Extension

Keyboard drawer extension with integrated wrist rest reduces strain



Monitor Adjustment Monitor Bracket allows for 5" of vertical monitor height adjustment



- Generous 21.5"w x 11"d work surface with spill retaining lip
- Task light with auto shut-off illuminates the work surface for nighttime use
- Position height adjustment facilitates sit to stand interaction
- Locked position height adjustability ensures stability and eliminates movement
- Trim-line profile when stored



Accessories & Specifications





Access Pack

Optional Access Pack organizes essential supplies for medication administration including medication cups, medical tape and alcohol wipes

Available Finishes*





- only) • Pre-wired USB to Keyboard Drawer (premium only)
- Dual pivot points with 180° rotation
- Shuttle maintains distance from wall during full height adjustment range
- Depth when stowed: Premium - 7.375" (18.73 cm) Standard - 7.125" (18.09 cm)
- Integrated tech box CPU storage: 2.6"h x 9.9"w x 10"d (6.6 x 25.14 x 25.4 cm)
- 7.1 lbs (3.22 kg)



Cherry Blossom Natural Maple



Chocolate Pear Rustic Cherry



Espresso

Solar Oak *Minimum order quantity 25

20

Tandem Arm[™]

US Patent 10,051,956



Premium Tandem Arm

Tandem Specifications

- Generous work surface with spill retaining lip:
- 21.5"w x 11"d (54.61 x 27.94 cm)
- Comfort Grip Actuator automatically locks height position for improved stability (premium



Premium Slim Line


Slim Line Specifications

- Generous work surface with spill retaining lip: 21.5"w x 11"d (54.61 x 27.94 cm)
- Comfort Grip Actuator automatically locks height position for improved stability (premium only)
- Pre-wired USB to Keyboard Drawer (premium only)
- Height Adjustment Brake locks height position and improves stability
- Depth when stowed: 7.375" (18.09 cm)
- Maximum footprint: 34"h x 25.16"w x 7.375"d (86.36 x 63.9 x 18.73 cm)
- Monitor adjusts for viewing from multiple directions

CAPSA 423 & 430

Wall Cabinet Workstations

The Wall Cabinet Workstation is designed to provide maximum aesthetic flexibility and best-in-class performance. Innovative features, advanced keyless entry system, and exceptional serviceability make the Wall Cabinet the easy choice for demanding clinical environments.



Electronic Lift Available 15" of height adjustment for sit to stand interaction

Proximity Sensor Detects when clinician has walked away and

automatically

closes the

workstation (430 only)

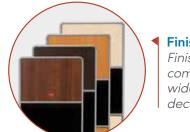
(430 only)

- Special finishes provide an aesthetic look and feel
- Smooth surfaces, including PIN Code Lock membrane, are easy to clean for improved infection control
- Dedicated cable management channels conceal cables
- Auto on / off task light to reduce visual strain and for nighttime use
- Keyboard drawer extension with integrated wrist rest reduces strain
- Slim profile of under 4" when stowed




CAPSA 423 & 430

Wall Cabinet Workstations







Task Light Standard auto on/off task light reduces visual strain during nighttime use



Sturdy Frame Protective outer frame

Standard Finish Options





Chocolate Pear Cherry Blossom Natural Maple

Finish Options (minimum order*)



Rustic Cherry

* Minimum order quantities may be required based on cabinet size and finish selection, please inquire with your Capsa Representative regarding availability



Work Surface Generous work surface features dedicated pen and mouse storage

Pin Code Locking Advanced keyless entry system





423 Wall Cabinet Workstation

430 Wall Cabinet Workstation

Specifications

- Internal cable management
- Tech box CPU storage: 2.6"h x 9.9"w x 10"d; (6.6 x 25.14 x 25.4 cm) 7.1 lbs (3.22 kg)
- Tech box security: single key lock
- Dual port pre-wired USB to keyboard drawer for keyboard and mouse
- 2 step installation; mounting plate and cabinet
- 423 work surface: 20.5"w x 10"d (52.07 x 25.4 cm) 430 work surface: 24"w x 8"d (60.96 x 20.32 cm)
- Integrated wrist rest
- Keyboard extends 14.5" (36.83 cm) from monitor
- Integrated task light with auto on/off with work surface closure

CAPSA Avalo® ACi

Integrated Medication Cart

This versatile platform for medication control provides your facility a fully integrated system of storage and technology to make your medication management process more efficient. The numerous benefits of the ACi Medication Cart combine to offer maximum flexibility and functionality.



- Power status display on LCD
- Integrated USB hub
- Large retractable mouse tray
- 104-key keyboard on retractable tray
- Configurable medication storage with 2 bin sizes and 3 drawer sizes
- Keyless access with auto-relocking



Avalo[®] ACSi

CAPSA Avalo® ACi

Integrated Medication Cart



Accessory Options



Removable Drawer Tray

Double-Wide 10" Narc Box





Clear Top Mat

Bulk Storage

Ask your Capsa Representative about ACi cassette transfer carts.



Secondary Access Select from a bar code or proximity

requirement

Multiple Drawer Sizes Your choice of 3",

6", and 10" drawer depths

Storage





Utility Drawers

In 3", 6", and 10" drawer depths for added storage (ACMi only)



Cassette Bins

Cassette bins are available in 5.5" [3-across] and 8" Bin [2-across]



Auto-Lock[™]

Automatically relocks motionless carts after a specified period of time





Accessory Mounting Bracket



Kendall Glove Box



Kendall Sharps Container



Multi-Cavity Storage

Specialty Carts

CAPSA | Telehealth Carts

CareLink[™] Fetal **Monitoring Cart**

The CareLink™ Fetal Monitoring cart provides both fetal monitoring and a mobile workstation in a single solution. Your choice of medical monitoring system promotes workflow efficiency in labor and delivery departments.





CAPSA

Phlebotomy Cart

Configure Trio or M38e as a flexible, mobile Phlebotomy workstation that keeps all of your blood draw supplies close at hand, and enables you to easily transport them throughout the facility. Multiple bin sizes and divider options provide ample storage and smart organization of phlebotomy supplies.

Registration Cart

Configure Trio or M38e for a flexible, mobile workstation that enables you to move easily from one patient room to another. Both platforms feature a large work surface, with a slide out extension for additional work space. Multiple drawer and bin options provide ample storage and smart organization of supplies. Choose from an array of accessories to best accommodate your choice of printers, scanners and electronic signature pads.

Features

- Dual-swivel monitor mount supports up to 22" monitors
- Stable open shelf supports and secures a variety of Fetal Monitoring systems
- N-Sight[™]fleet management for remote asset management
- N-Stride[™]steering control for effortless maneuverability and control
- Expansive work surface
- Height adjustable with electronic lift

Features

- Large work surface with raised edges and expandable surface feature
- Configurable to meet workflow needs
- Simple electronic height adjustment
- Slim profile for tight care settings and ease of mobility
- Ergonomic adjustments, easy maneuverability
- Increased runtime for improved uptime performance

Telepresence Cart

Equip the Trio or M38e workstation to enable video communication and enhance telehealth workflow with realtime consultation, connecting doctors with remote patients in real time, increasing access and timeliness to care.

CareLink[™] Telepresence Cart

The CareLink Telepresence cart is equipped to enable video communication to enhance your workflow with real-time consultations. This innovative telehealth workstation accommodates your choice of video conferencing technology enabling doctors and clinicians to connect with their patients.

Features

- Large work surface with rear utility bins and expandable surface feature
- Configurable with scanner mounts and printer shelves to meet patient registration workflow needs
- Choose from manual or electronic height adjustment
- Slim profile for tight care settings and ease of mobility

CareLink[™] Telemedicine Cart

The CareLink Telemedicine Cart is designed to enable video communication and the use of diagnostic peripherals facilitating virtual care and timely diagnostics. CareLink connects doctors to remote patients in real time, increasing the access and timeliness to care.



Trio













- Optional mounts for video or web camera above the monitor
- Optional I/O Pod for integrating peripherals
- Configurable with your choice of video conferencing and audio equipment
- Storage drawer options accommodate telepresence supplies
- Large work area with expandable surface feature

Features

- Optional I/O Pod for integrating peripherals
- Optional mounts for video or web camera above the monitor
- Configurable with your choice of video conferencing and audio equipment
- Storage drawer options accommodate telepresence supplies
- On-board communication tools for messaging and service requests
- N-Sight[™] fleet management for remote asset management



CAPSA

Features

- Offers I/O Pod plug-n-play capabilities to integrate medical peripheral cameras and scopes
- Ventilated storage cabinet for housing PCs or Codecs
- Optional storage drawer for diagnostic peripherals
- Optional mounts for video or web camera above the monitor
- Supports single or dual monitor configurations
- On-board communication tools for messaging and service requests
- N-Sight[™] fleet management for remote asset management

Storage Options

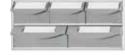
Standard Bins for Trio™, M38e and CareLink™

Configure the Trio, M38e or CareLink with standard drawer and bin options in your choice of electronic locking or non-locking to meet specific workflow, storage and security needs. Available in gray or blue.

Sample Configurations



















3.875" Small Bin 3.875"w x 2.375"h x 10.5"d (9.84 x 6.03 x 26.67 cm)



6.375" Medium Bin 6.375"w x 2.375"h x 10.5"d (16.19 x 6.03 x 26.67 cm)



12.75" Wide Bin 12.75"w x 2.375"h x 10.5"d (32.38 x 6.03 x 26.67 cm)





6.375" Medium Deep Bin 6.375"w x 4.9375"h x 10.5"d (16.19 x 12.54 x 26.67 cm)



(32.38 x 12.54 x 26.67 cm)



12.75" Envelope Drawer 12.75" w x 8" h x 10.5" d (32.38 x 20.32 x 26.67 cm)



Shown on Trio

M38e Drawer Options

Flexibility to configure workstation with storage drawers in 3" or 6" heights. Available in electronic lock or non-locking.





Storage Options MaxBin™ System for Trio™, M38e and CareLink™

The NEW MaxBin system provides high-capacity storage for medication and supplies for almost any care environment. The MaxBin's unique configurable design provides options for one to 3-tier designs with **Trio**, and up to 6-tiers with CareLink. Contact your Capsa representative to discuss configuration options for M38e.



4" Small Bin





Standard bins also



MaxBin System

Shown on Trio

Sample Configurations



MaxBin Dimensions



4"w x 2.66"h x 11.86"d (10.16 x 6.75 x 30.12 cm)



5.5" Medium Bin 5.5" w x 2.66"h x 11.86"d (13.97 x 6.75 x 30.12 cm)



8.6" Wide Bin 8.6"w x 2.66"h x 11.86"d (21.59 x 6.75 x 30.12 cm)



16.6" Extra Wide Drawer 16.6"w x 2.66"h x 11.86"d (42.16 x 6.75 x 30.12 cm)



16.6" Extra Wide Deep Drawer 16.6"w x 6.15"h x 11.86"d (42.16 x 15.62 x 30.12 cm)



Capsa Healthcare's computer workstations are designed to accept a wide variety of accessories to customize your workflow and organization.



Warranty Service & Support

Capsa Healthcare products are engineered and tested to perform in a 24/7 clinical environment. However, should you require support for any service issues, Capsa provides a comprehensive service program focused on rapid resolution to keep your cart fleet operational and your clinicians supported.



Contact your Capsa Sales Representative for more detailed information about Capsa's warranty and service programs.



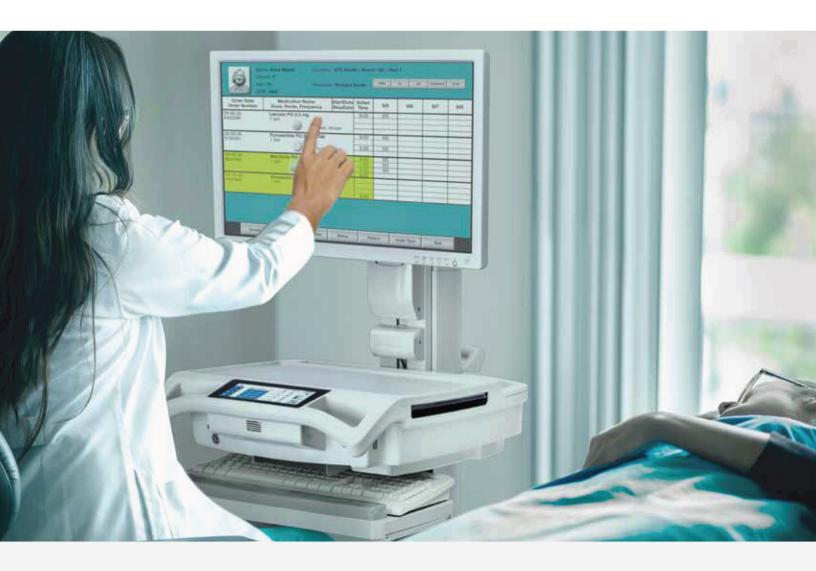
- Large network of certified field support technicians
- Next business day parts and components replacement
- On-site engineering, installation, and implementation support available



Black Book Award

Recognized in 2020 for the highest user satisfaction in a 3rd party research study Elevating performance,

every day.







Certified ISO 27001:2013



convergint[®] | innovative medical

Innovative Medical | 114info@convergint.com | 800-968-3135